

29.09.2023

Bano standard cistern

Care & Maintenance



BANO AS

Utstillingsplassen 3 6823 Sandane-Norge Phone: +47 57 86 98 00 post@bano.no

Bano standard cistern

Care & Maintenance

Products:



5970-10 Bano standard cistern

5970-02 11 Bano height adjustable cistern- manual adjust with tools up to 70 mm

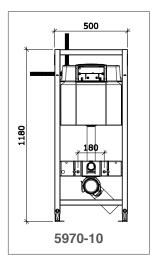
Product information

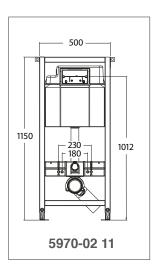
Bano cistern is a built-in wall bracket toilet.

The bracket used with 5965 Bano toilet 530 mm or 5975 Bano toilet 700 mm.

The bracket (5970-02 11) adjustable in height 70 mm.

The height adjustment operated by special tools.





Materialspesifikasjon

Flush frame: steel and plastic

Fastening feet is adjustable from 0-190 mm.

The cistern is equipped with sanicontrol with 2 flushing options 6/3 liter (preset) or 9/4, 5 liters. Front valet pressure plate with condensation protection and saving flushing. Bend in 90 mm execution

transition to 110 mm included.

Care and maintenance

Use a soft cloth or sponge with a mild detergent. Spray the object and wipe with a damp cloth. Cleaners containing alcohol and used in the pharmaceutical industry, is OK.

Bano recommends regular use of height adjustment.

In case that height adjustment does not work, contact Bano for assistance and guidance.

Warning

Never use detergents or cleaners that contain harsh chemicals, scouring powder, chlorine, acids, methanol, methylated spirits, white spirit or lynol.

This product can be recycled.

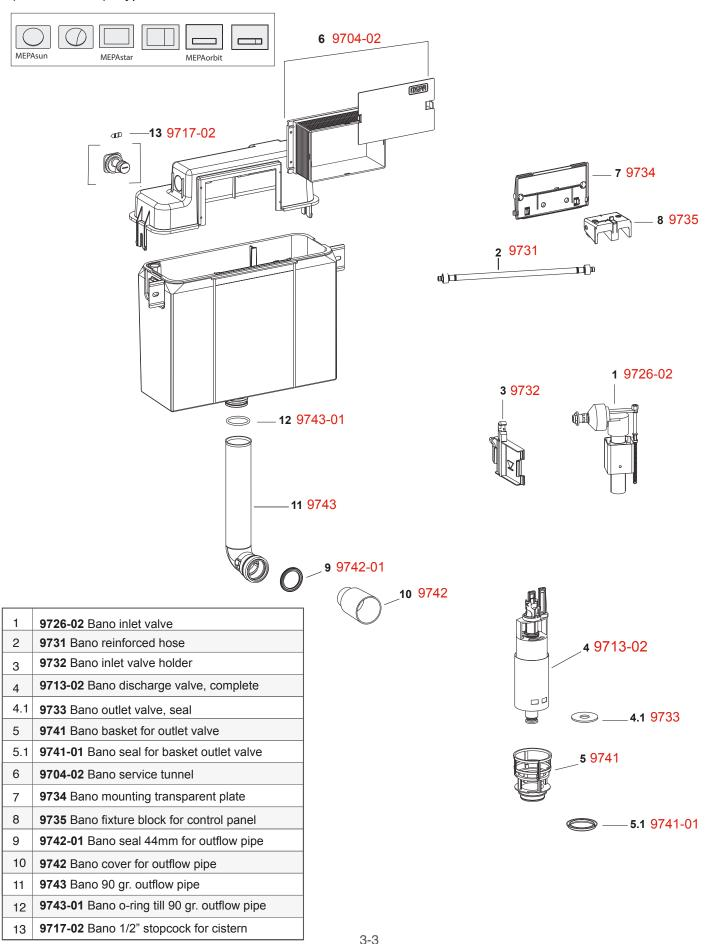
Thank you for taking the time to read these instructions carefully - it is a good investment!

Designed for care www.bano.uk.co

Bano reservoir parts for built in cistern

Cistern Sanicontrol 6 I start/ stop + dual-flush (from 01-2010) - type A31





Designed for care www.bano.uk.co